

All data contained is preliminary and is subject to change as more information is reported to Ohio Department of Health (ODH). Data presented in this document is based on data as of 07.10.2020 12:00pm (for Stark County data) and/or 2:00pm (for Ohio data). Cases from previous days are likely to change as more information is entered.

For questions regarding this report, please contact: Amanda Archer, MPH <u>aarcher@cantonhealth.org</u> Jessica Boley, RD, LD <u>jboley@cantonhealth.org</u> Chelsea Sadinski, MPH <u>SadinskiC@starkhealth.org</u>



# Stark County Epi Situational Report - COVID-19 Table 1 as of: 07/10/2020 2:00PM

Next report scheduled: 07/14/2020

Cases Reported to Stark LHDs			
Data as of 07.10.2020 1200			
Positive/Confirmed	1131		
Hospitalized	200	17.68%	
ICU Admissions	45	3.98%	
Deaths in Confirmed			
Cases	110	9.73%	
Probable Cases	73		
Deaths in Probable			
Cases	4		

Cases Reported to ODH			
Data as of 07.10.2020 1400			
Positive/Confirmed	59000		
Hospitalized	8701	14.75%	
ICU Admissions	2161	3.66%	
Deaths in Confirmed			
Cases	2776	4.71%	
Probable Cases 3856			
Deaths in Probable			
Cases	256		

## **Descriptive Statistics for Stark County Confirmed Cases**

Gender			
	Confirmed Cases Deaths		
Male	489	43.2%	54
Female	638	56.4%	56
Unknown	4	0.4%	0
Total	1131		110

Ethnicity				
	Hispanic Non-Hisp Unknown			
Count	108	831	192	
%	10%	73%	17%	

Race					
Asian/Pacific					
	White	Black	Islander	Other	Unknown
Count	798	103	15	114	101
%	71%	9%	1%	10%	9%

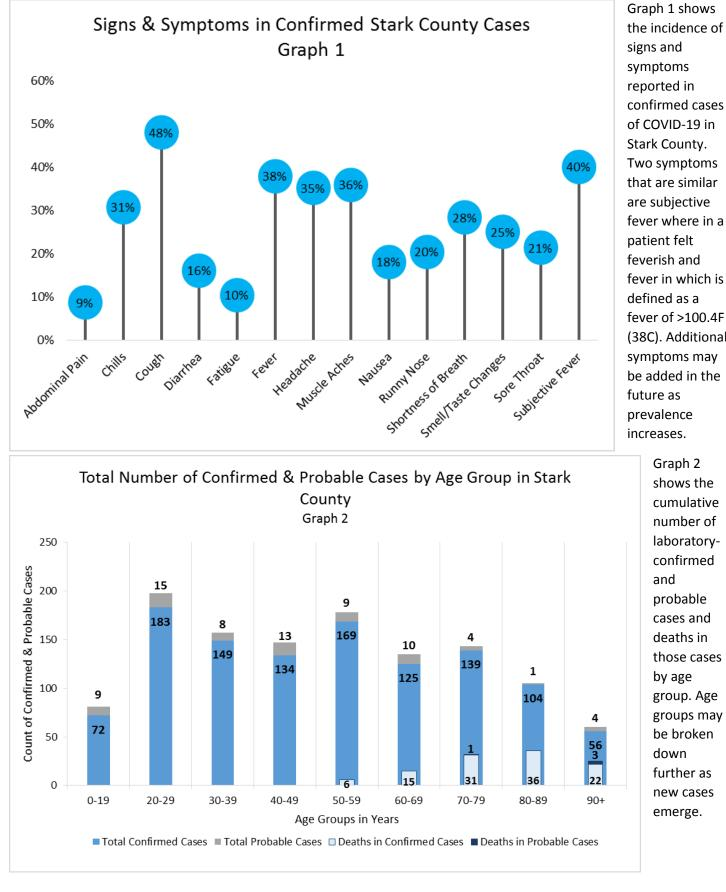
## Illness Information for Stark County Confirmed Cases-Cumulative Counts

Hospitalized			
Yes	200	18%	
No	927	82%	
Unknown	4	0%	

If hospitalized, in ICU?		
Yes 45 23		23%
No	155 78%	

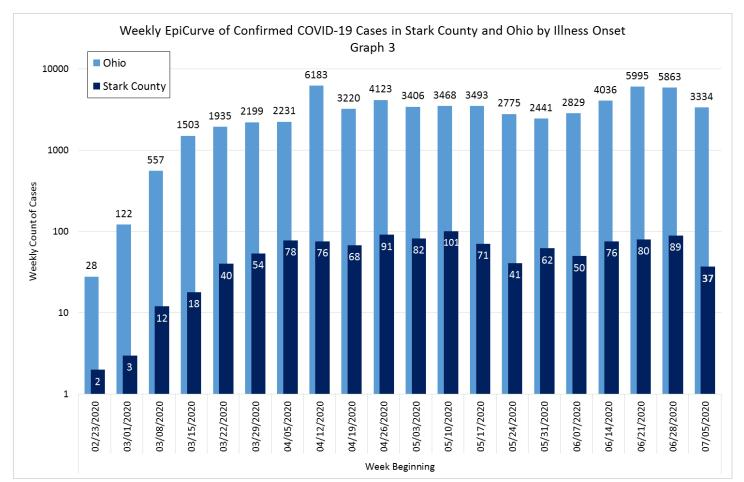
Pre-existing Conditions		
Yes	744	66%
No	387	34%

Discharged from Hospital		
ICU	38	
Other	94	
Some cases maybe discharged due to death.		

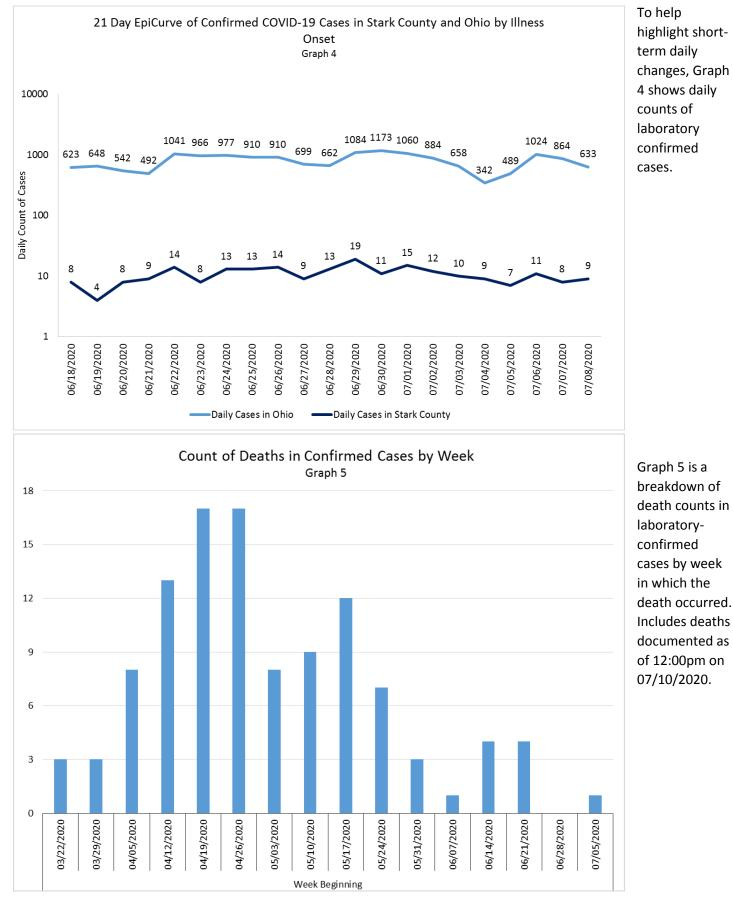


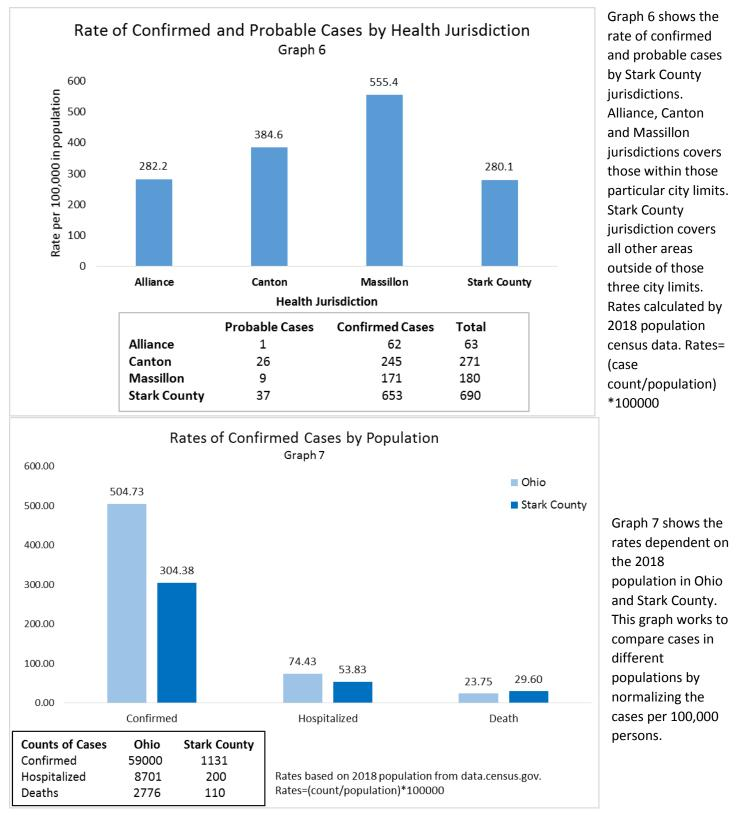
signs and symptoms reported in confirmed cases of COVID-19 in Stark County. Two symptoms that are similar are subjective fever where in a patient felt feverish and fever in which is defined as a fever of >100.4F (38C). Additional symptoms may be added in the future as prevalence

> Graph 2 shows the cumulative number of laboratoryconfirmed and probable cases and deaths in those cases by age group. Age groups may be broken down further as new cases emerge.

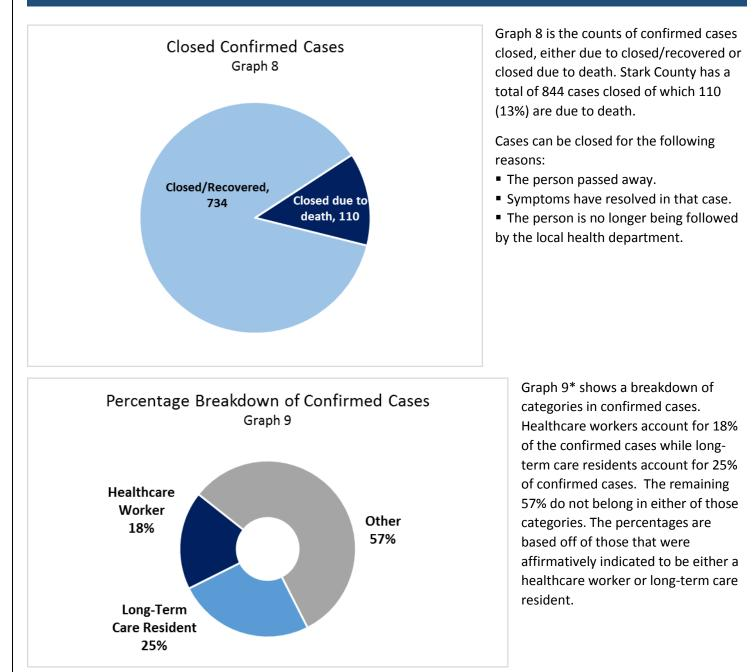


Graph 3 shows the EpiCurve which displays the total number of laboratory-confirmed cases per week, based on the illness onset date for Stark County and Ohio. If the illness onset date is not available, the earliest known date is utilized, which could include the date the specimen was collected, the date of the test results or the date reported to the local health department. Counts will change as additional information is collected. Totals may not equal the totals on Table 1 depending on when data was accessed. Stark County's first confirmed case reported an illness onset date of 2/25/2020, while Ohio had cases prior to 2/23/2020, those are not included. **This data only includes data up until 12:00pm on 7/10/2020.** 





- Ohio's rate of laboratory confirmed cases is 1.7x higher than those in Stark County.
- Ohio's rate of laboratory confirmed cases who require hospitalization is 1.4x higher than Stark County's rate.
- Stark County's rate of death due to COVID-19 complications is 1.2x higher than Ohio's rate.



For more information on long-term care facilities including breakdown by facility and by resident/staff, please visit: <u>https://coronavirus.ohio.gov/wps/portal/gov/covid-19/dashboards/long-term-care-facilities/cases</u> <u>https://coronavirus.ohio.gov/wps/portal/gov/covid-19/dashboards/long-term-care-facilities/mortality</u>

\*Due to priority testing guidelines both long-term care residents and healthcare workers, were initially in High Priority groups for testing. As testing has progressed, other Stark County residents are able to be tested on a more regular basis. Link for more information on priority categories is included on the last page of this document.

Background from www.cdc.gov: Coronavirus disease 2019 (COVID-19) is a respiratory illness that can spread from person to person. The virus that causes COVID-19 is a novel coronavirus that was first identified during an investigation into an outbreak in Wuhan, China.

A confirmed case or death is defined by meeting confirmatory laboratory evidence for COVID-19. A probable case or death is defined by i) meeting clinical criteria AND epidemiologic evidence with no confirmatory laboratory testing performed for COVID-19; or ii) meeting presumptive laboratory evidence AND either clinical criteria OR epidemiologic evidence; or iii) meeting vital records criteria with no confirmatory laboratory testing performed for COVID19.

Counts and rates are based on date of illness onset. If onset date is unknown, the earliest known date is utilized. Any rates based on counts less than 10 are considered unreliable and caution should be exercised when interpreting. Due to testing restrictions, data may be skewed. Report compiled by Canton City Public Health.

Data is sourced from: coronavirus.ohio.gov, ODH data warehouse, and census.gov. "These data were provided by the Ohio Department of Health. The Department specifically disclaims responsibility for any analyses, interpretations or conclusions."

For information regarding test priorities, please visit: <u>https://coronavirus.ohio.gov/static/docs/COVID-19-Testing-</u> <u>Guidance.pdf</u>

For information regarding testing sites, please visit: <u>https://coronavirus.ohio.gov/wps/portal/gov/covid-19/testing-ch-centers/</u>

For information on Restart Stark, including guidance and resources for Stark County, please visit: <u>https://coronavirus-response-stark-county-resources-starkcountyohio.hub.arcgis.com/</u>

For information on the Ohio Public Health Advisory System, please visit: https://coronavirus.ohio.gov/wps/portal/gov/covid-19/public-health-advisory-system/

For information on numbers of tests completed statewide and percent positive, please visit: <u>https://coronavirus.ohio.gov/wps/portal/gov/covid-19/dashboards/key-metrics/testing</u>